


MATERIA COLLECTION LUXURY DECOR AND BESPOKE SOLUTIONS

TERRE CABINET SYSTEM





Day Cabinet System in textured wood with geometric pattern and modules separated by rounded section wooden profiles, available in modules of different sizes, in all the wood finishes of the collection, matt brushed lacquered in all RAL colours or in leather.

Terre day system perfectly integrates with the doors and panelling of the same collection, creating a play of trapezes, lozenges and rectangles, suitable for containing integrated hidden storage solutions such as wardrobes, drawers, shelves and bar cabinets.





Terre day system is characterized by an essential and at the same time creative and elegantly decorative design.

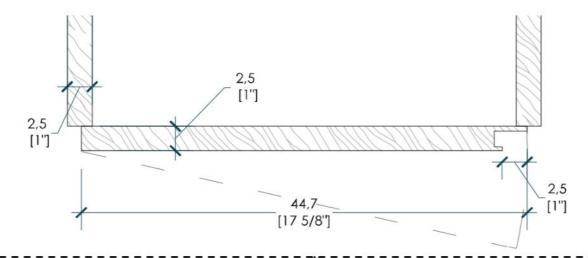
It offers the possibility of integrating a custom wardrobe system.

Terre system lends itself to multiple styles and projects and skilfully combines with the wall panels and doors of the same collection, to give our customers harmonic, beautiful and well-made solution.

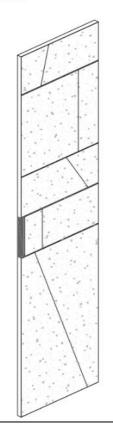


HANDLES FOR TERRE DOORS

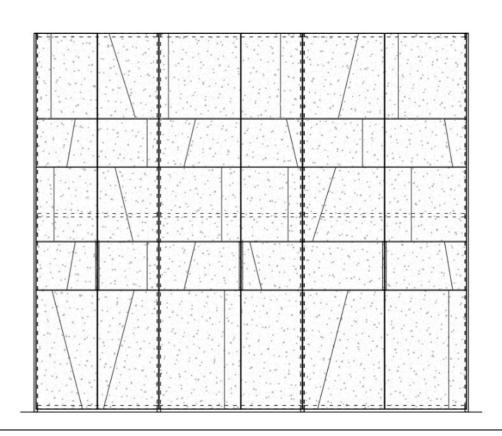
Detail of the handle section:



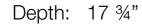
The handle is hollowed out in the door and has the same dimensions as the element



Handle position in the composition:



CABINET MODULES

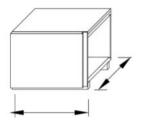


Heights: 13 3/4"

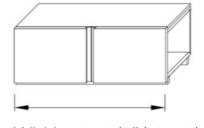
29 1/2"

40"

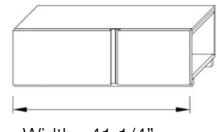
Bases



Width: 17 3/4"/ 23 1/2"

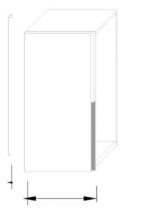


Width: 35 1/2"/ 47 1/4"

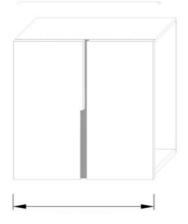


Width: 41 1/4"

Hanging Units



Width: 17 3/4"/ 23 1/2"



Width: 35 1/2"/ 47 1/4"



71 1/2" 86 1/2" 102 1/2"

118"

Width: 41 1/4"

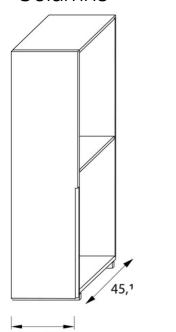
Depth: 17 / 3/4"

Heights: 39 1/2"

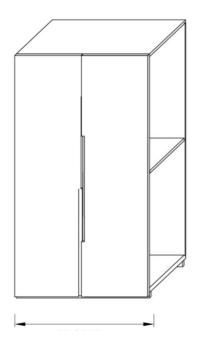
55"

70 3/4"

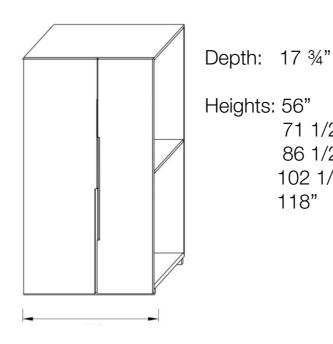
Columns



Width: 17 3/4"/ 23 1/2"

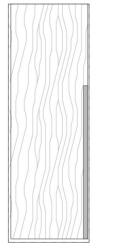



Width: 35 1/2"/ 47 1/4"



Width: 41 1/4"

Doors





Wood veneer Lacquered

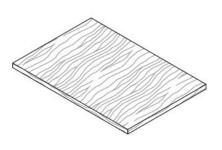
Fabric

MATERIA COLL

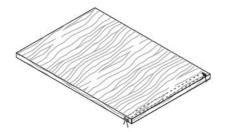
LUXURY DECOR & BESPOKE SOLUTIONS

Accessories

Shelves




Adjustable Shelf



Adjustable Shelf with LED



Acid Etched Crystal Shelf



Smoked Crystal Shelf

Thickness: Wood 1"

Depth: 15 ¾"

Widths: 13 3/8"

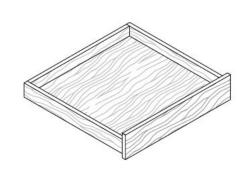
19 1/4 "

31 1/8"

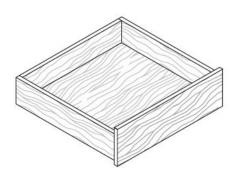
37"

42 7/8"

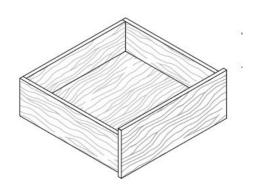
Internal Drawers



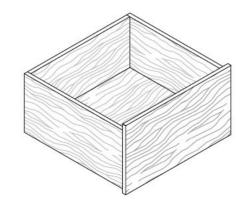
Height: 3 7/8"



Height: 5 3/4"



Height: 7 1/2"



Height: 11"

Depth: 15 3/4"

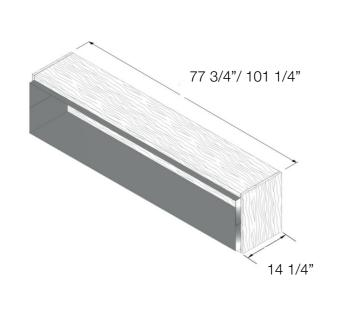
Widths: 13 3/8"

19 1/4 "

31 1/8" 37"

42 7/8"

Niche



LED Bar Fixed in the side panel. 120LED/m - warm light

LED Bar with integrated touch button

LED Bar with integrated IR Sensor



Power Supply: 15W

20W


50W

75W



BRUSHED MATT LACQUERED


Black AL1852



Aniline Dyed



Available in all RAL Colours



NUBUCK LEATHERS



NUBUCK LEATHERS



NUBUCK LEATHERS



Nubuck 2136 - Cat. A



Nubuck 2137 - Cat. A



Nubuck 2138 - Cat. A

CLOUD LEATHERS



Cloud 4109 - Cat. C



Cloud 3403 - Cat. C



Cloud 6048 - Cat. C



Cloud 1015 - Cat. C



Cloud 779 - Cat. C



Cloud 6099 - Cat. C

SAVANA LEATHERS



MONTANA LEATHERS





U.S.A HEADQUARTERS











www.materiacollection.com | info@materiacollection.com





