

# MATERIA COLLECTION LUXURY DECOR AND BESPOKE SOLUTIONS

# STARS COLLECTION WALL PANELS





Made to measure Wall Panels clad with metal and available in burnished brass, satin brass, satin copper, burnished copper, polished steel and black iron "Cenere".

The wall panels can also be integrated with sliding and hinged doors of the same collection.

Stars Wall Panels are a unique cladding solution designed to satisfy the most demanding customers, offering them a unique luxury product, made with the most precious metals, enhanced by the patient work and the exceptional abilities of our craftsmen.









The particular surface, divided into sequences of metal bands, defines the design of the Stars collection.


The surface of the panels is handworked to enhance the precious metal essence and thus gain unique effects.

The attention to metals treatment and the use of metal strips of different sizes create a rhythmic effect in the environment: the perfect solution for elegant spaces, where luxury meets uniqueness.














The hinged door of the Stars collection is perfectly integrated with the wall panels.

The Stars wall panels system combines a distinctive design with high quality materials, creating unique effects: a functional and elegant solution to connect different rooms.

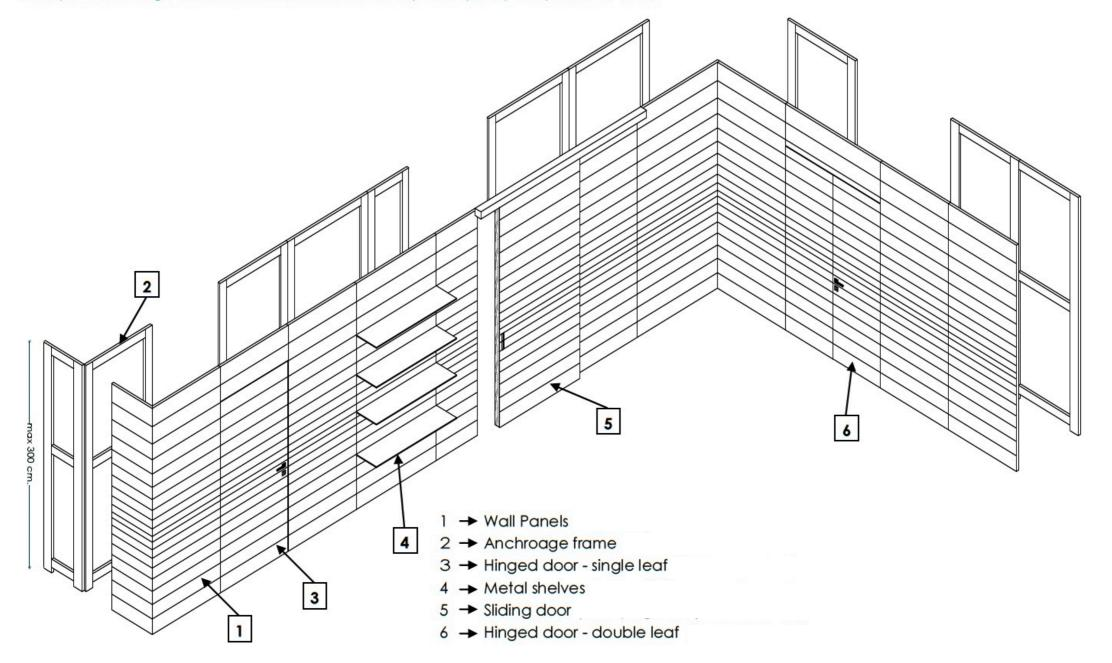
Combined with the niche or with sliding and hinged doors, the Stars collection is a flexible solution designed for the most demanding customers.



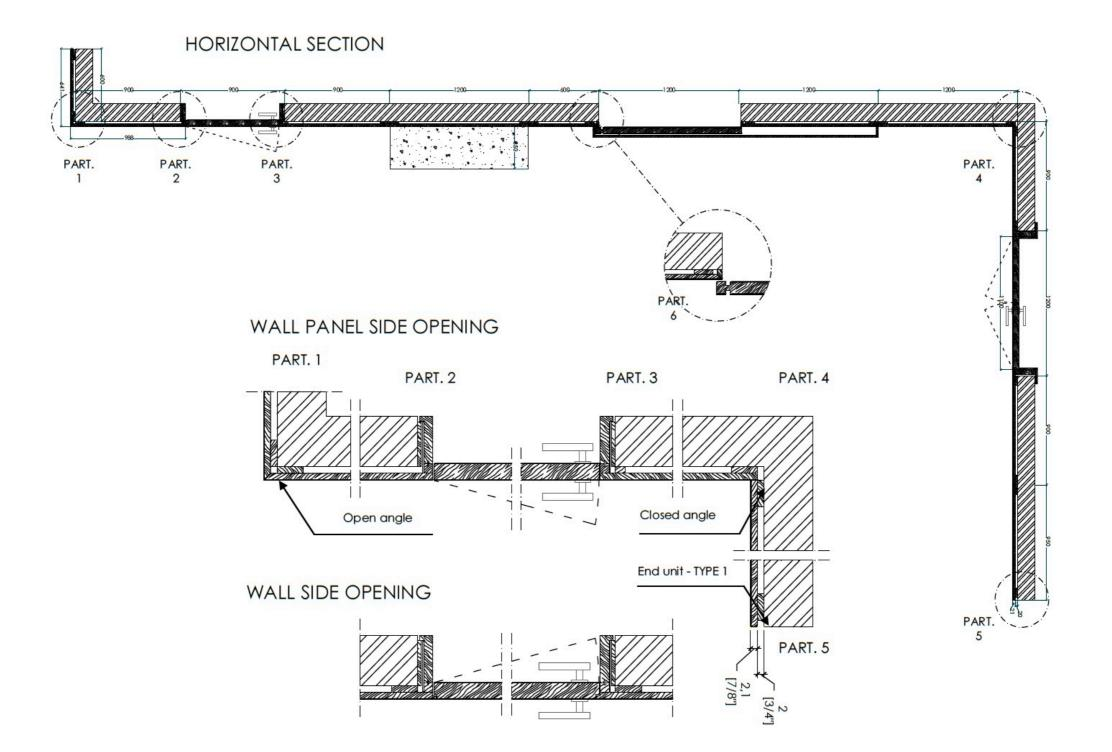
Besides the doors, Stars collection includes a range of wall panels and shelves.

Stars wall panels allows the creation and decoration of an exclusive environment, characterized by personalized compositions.

A simple anchorage structure allows to fix accurately and quickly the panels to wall.

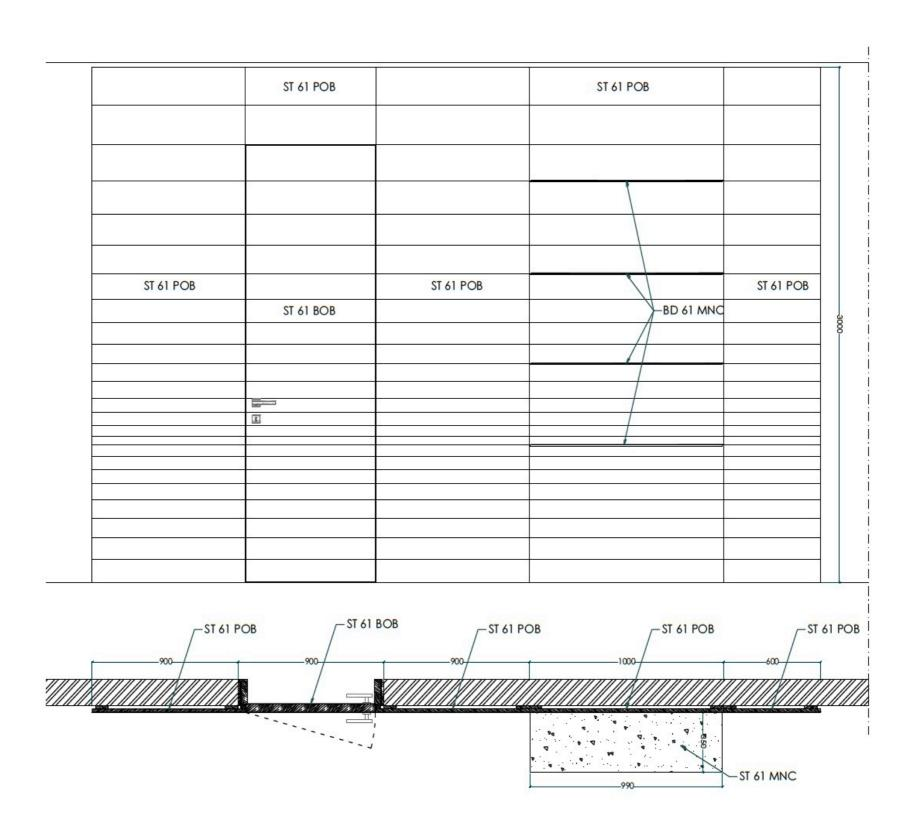






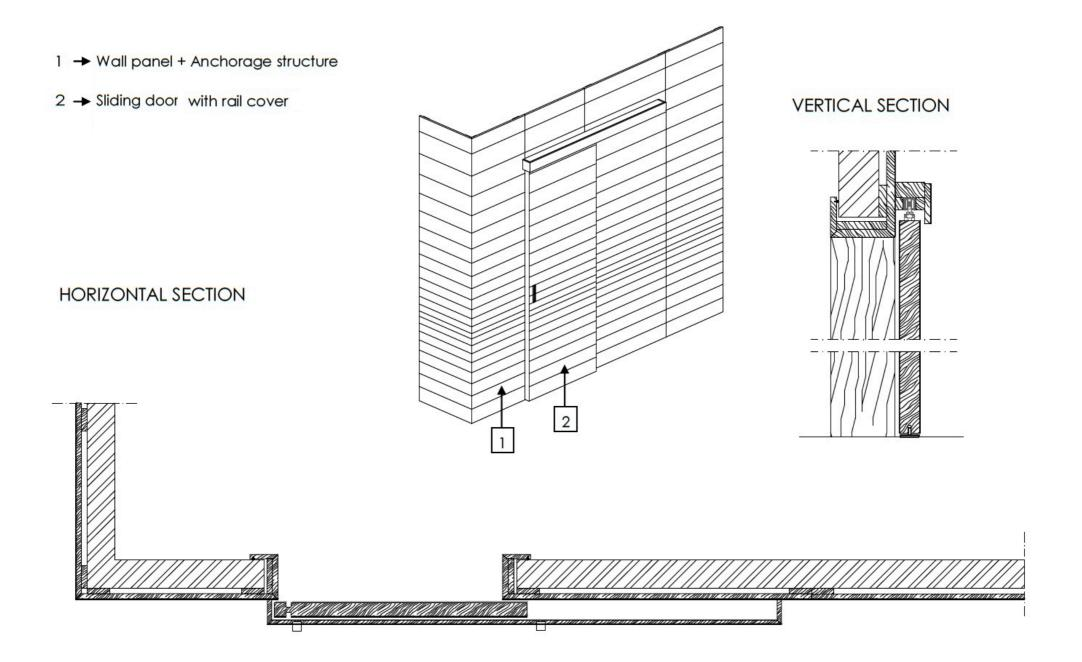


### WALL PANEL SYSTEM with "hinged" door



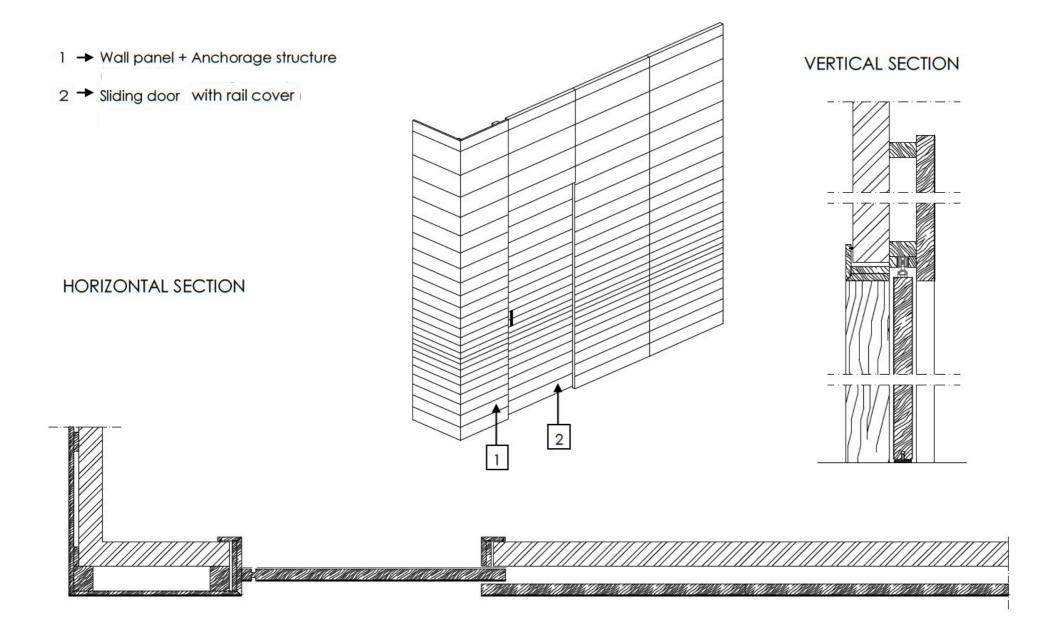


### WALL PANELS SYSTEM with "AT SIGHT" Sliding Door



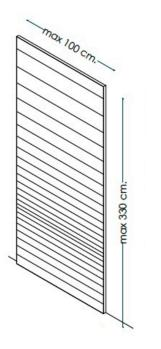


### BOISERIE SYSTEM with "POCKET" Sliding Door





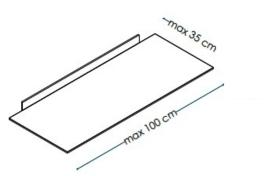
### **FINISHES**



Wall panels made of blockboard 20 mm thick clad on the sight side with metal strips 1 mm thick. With veneered edges available in all plain woods of the collection.

On request, the edging can be made in the same metal as the panel cladding.

Maximum panel dimensions in cm.: W. 100 x H. 330 x Th. 2,1



shelf fitted for wall panel fastening available in all finishes noted

Wall anchorage structure in black painted plywood with fastenings for wall panels - Thickness mm. 20

Custom-made without any price variation

Important note:

To allow the assembly the wall panel must be 30 mm. lower than the ceiling.

To each ordered wall panel has to correspond an anchorage structure with the same dimensions.

**Polished Steel** 

Satin Brass

**Burnished Brass** 

Satin Copper

**Burnished Copper** 

Black Iron "Cenere"



### Custom-made sliding doors

Hollow-core sliding doors clad with metal. Available in the following versions:

- ST 61 SAL → door panel clad with polished steel
- ST 61 SOS  $\rightarrow$  door panel clad with satin brass
- ST 61 SOB  $\rightarrow$  door panel clad with burnished brass
- ST 61 SRS → door panel clad with satin copper ST 61 SRB → door panel clad with burnished copper
- ST 61 SNC → door panel clad with black iron "Cenere"

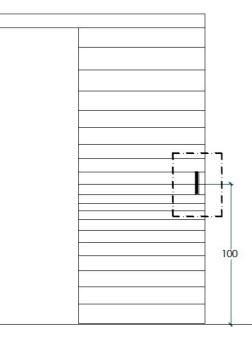
Nominal dimensions of the board: Width in cm.: min. 70 - max. 125 Height in cm.: min. 200 - max. 300 Thickness cm. 5

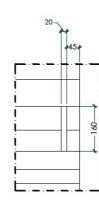
Double leaf door:	H min. 200 - max. 300 L min. 140 - max. 250 H min. 200 - max. 300
Single leaf	Double leaf door
1	11

Lmin. 70 - max. 125

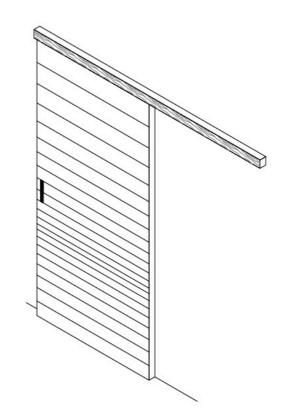
Dimension limits: Single leaf door:

#### Handle hollowed out in the door thickness





### **SLIDING DOOR**



### Sliding door clad with metal

Hollow-core sliding door clad with metal on both sides. With wooden edges available in all the woods of the collection.

Handle in plain wood hollowed out in the door thickness. Aluminium rail with rail cover in the same wood as the door.

On request, the doorframe can be veneered in plain wood with horizontal grain.

#### FINISHES

Polished Steel Satin Brass Burnished Brass Satin Copper Burnished Copper Black Iron "Cenere"



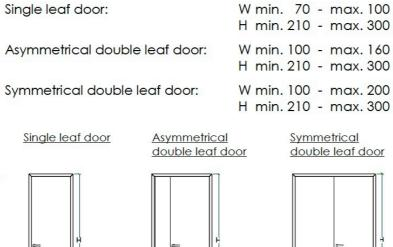
### Custom-made hinged doors

Hollow-core hinged doors clad with metal available in the following versions:

- ST 61 BAL → Door board clad with polished steel ST 61 BOS → Door board clad with satin brass ST 61 BOB → Door board clad with burnished brass ST 61 BRS → Door board clad with satin copper
- ST 61 BRB → Door board clad with burnished copper
- ST 61 BNC→ Door board clad with black iron "Cenere"



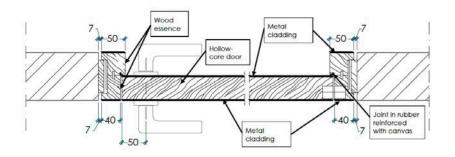
- Patent magnetic lock
- Concealed hinges in satin steel with 180° opening



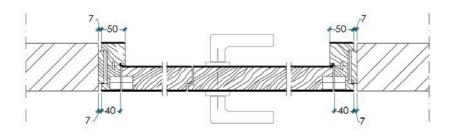
Dimension limits:

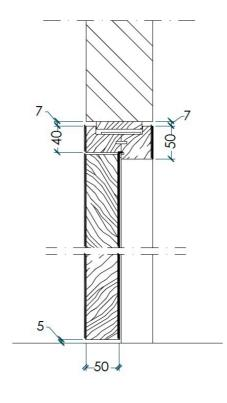
### Single leaf door horizontal section

Vertical Section

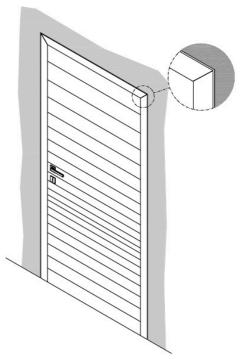


#### Double leaf door horizontal section





### **HINGED DOOR**



Hollow-core hinged door clad with polished steel on both sides and with veneered edges available in all plain woods of the collection.

Doorframe veneered in plain wood with vertical grain and clad with polished steel on the front side.

#### FINISHES

Polished Steel Satin Brass Burnished Brass Satin Copper Burnished Copper Black Iron "Cenere"





Black Iron "Cenere"



Satin Copper



Polished Steel



**Burnished Brass** 



Burnished Copper



Satin Brass



# MATERIA COLLECTION LUXURY DECOR AND BESPOKE SOLUTIONS

1060 Kane Concourse, Bay Harbor Islands, FL 33154

www.materiacollection.com | info@materiacollection.com 1-800-849-4953 | 786-438-1330



U.S.A HEADQUARTERS